
STAR TREK - MASAO-CLASS DESTROYER

LAYOUT: DECKS 10, 11, and 12

PAGE 9 of 11

COPYRIGHT 2021 - PARAMOUNT

DRAWN BY: Jim Botaitis



NOTES

DECK 10

TMoST mentions Photon Torpedoes but not their location. Photon Torpedoes were shown in various episodes of STAR TREK to emanate from the underside of the Primary Hull, approximately the same place as the Phasers. Since TMoST states Phaser Banks are on Deck 11, the logical spot for Photon Torpedoes and their launch system is on Deck 10. The rest of the deck is filled with Cargo Holds.

DECK 10 DORSAL This is a lounge.

DECK 11

Phasers are located on this deck.

The equipment around the perimeter here on Deck 11 is for the Tractor Beam. The 3 Tractor Beam Controllers direct the Emitter so that the beam can locate and lock onto the object being towed.

The 3 pale gold-coloured recessed rings on the underside of the Primary Hull absorb and re-direct any back-scatter created by the Tractor Beam.

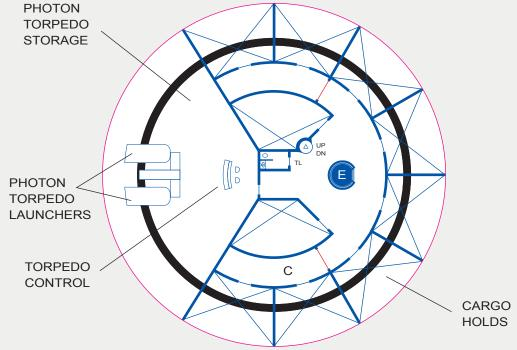
DECK 11 DORSAL This is a lounge.

DECK 12

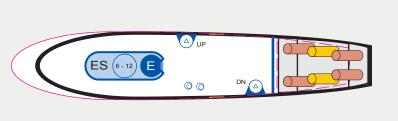
The Lower Sensor Dome is located here.
The Tractor Beam Emitter is at the bottom of the Lower Sensor Dome.

DECK 12 DORSAL

The horizontal shaft of the turbo-elevator provides access to the lower dorsal decks. Most of those levels contain Deflector Equipment.

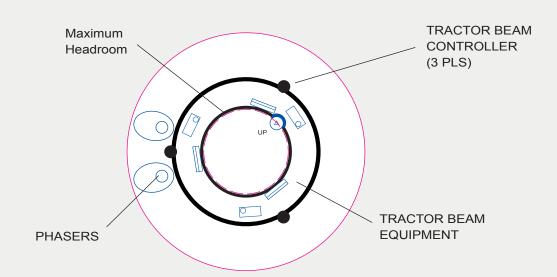


DECK 10: PHOTON TORPEDO LAUNCHERS / CARGO



DECK 10: DORSAL

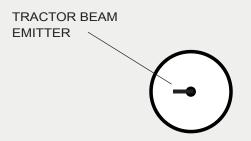
If printed 17 inches tall (from black-outlined edge to black-outlined edge) the scale of these drawings is 1/350.



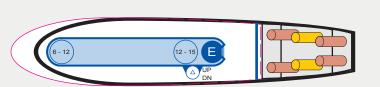
DECK 11: TRACTOR BEAM



DECK 11: DORSAL



DECK 12: SENSORS / TRACTOR BEAM



DECK 12: DORSAL